

CHINA

Nuomi

Washing Machine Tablets

CE

0.3kg

lakh

7-15days



Factory Direct Fully Automatic 12 Tablets Drum Cleaner For Washing Machines Tablets

Basic Information

- Place of Origin:
- Brand Name:
- Certification:
- Model Number:
- Minimum Order Quantity: 1000box
- Price: Negotiable
- Packaging Details:
- Delivery Time:
- Payment Terms: T/T
- Supply Ability:



Product Specification

- Product Name:
- Active Ingredient Content:

• Type:

• Shape:

• Weight:

• Fragrance:

• Certificate:

Service:

- Washing Machine Tablets 50% -80% Detergent Solid
- Lemon
- 15g/pc
- MSDS
- OEM ODM Private Label



More Images





Elimination



Describe:

Tired of spending hours scrubbing your washing machine? Our washing machine cleaning blocks are the ultimate solution for quick and effortless maintenance! Simply drop a block into your empty washer, run a normal cycle, and let the magic happen. The fast-acting formula dissolves rapidly, releasing a powerful cleaning action that targets hard-to-reach areas. In no time, your washing machine will be free of mold, mildew, and built-up residue, leaving it looking and smelling brand new. Save time and energy with our convenient cleaning blocks – the perfect choice for busy households!

Product name	Washing machine tablets		
active ingredient content	50%(include)-80%		
place of origin	China		
brand name	Nuomi		
Feature	Eco-Friendly		
detergent use	APPAREL		
type	Detergent		
shape	Solid		
Fragrance	Lemon		
Application	Apparel		

Detailed pictures:

Second generation concentrated foaming technology

Washing Machine Tub Cleaning Tablets






Product parameters

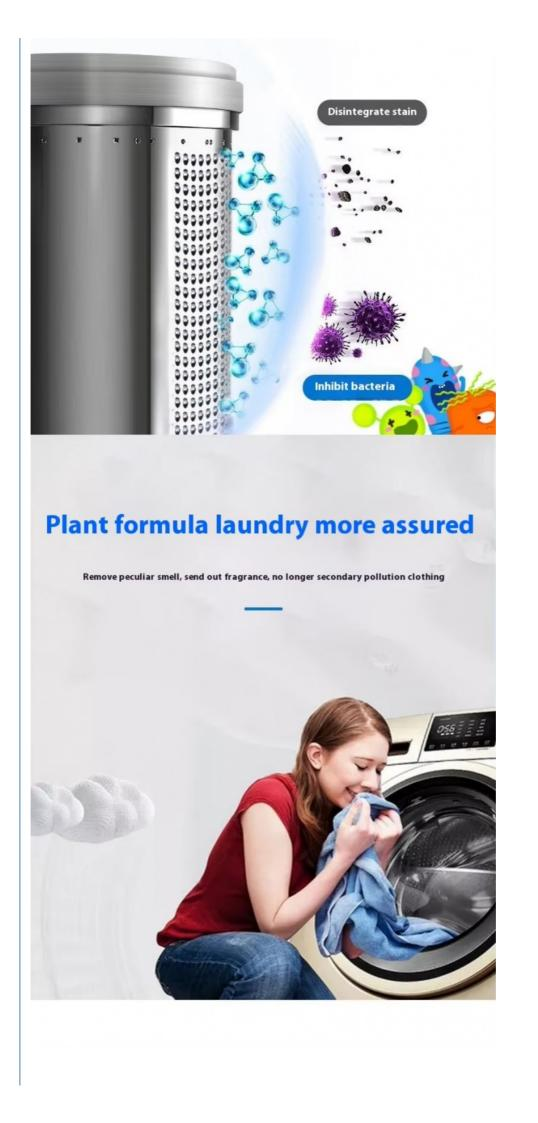
Detailed analysis of product parameters

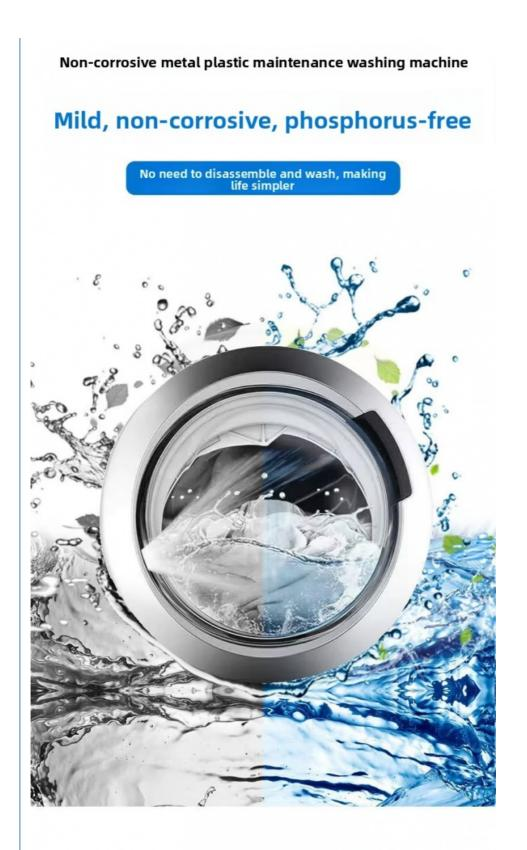


Notes

1. Please do not let children touch it.Do not swallow.2. Please place it in a cool place, Avoid direct sunlight.3. If splashed into the eyes, Please rinse with clean water immediately and seek medical treatment in time.





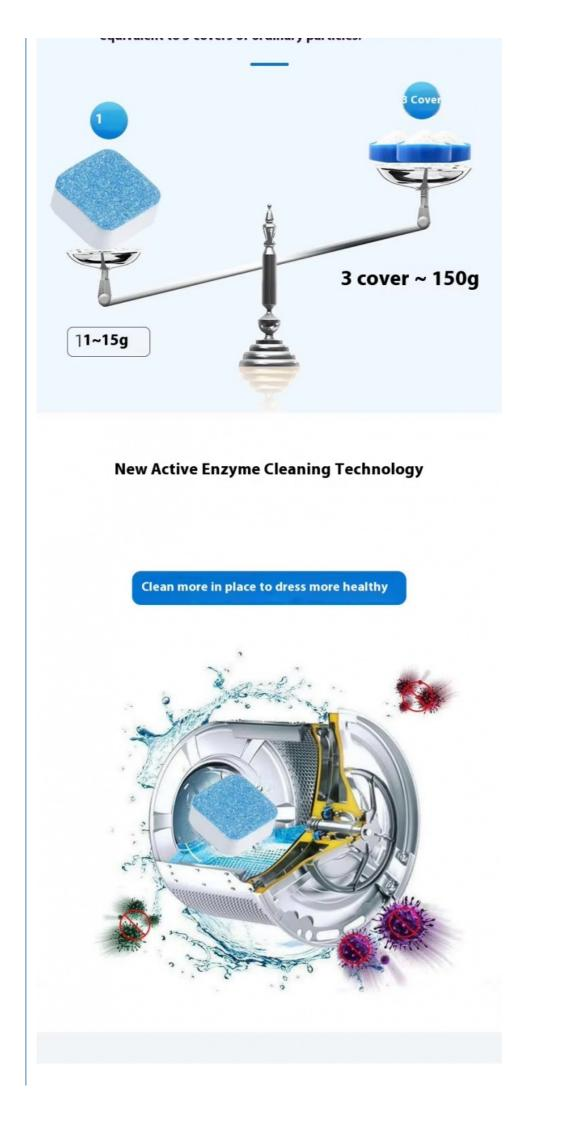


Use effect display

If the effect is good or not, you will know if you compare it

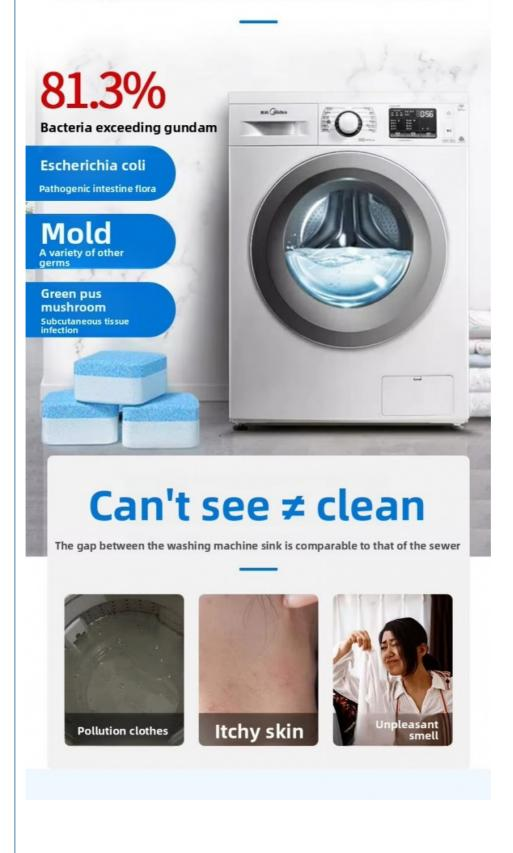
Concentrated particles are one to three.

The effect of one concentrated active oxygen particle is equivalent to 3 covers of ordinary particles.



How dirty the washing machine?

How many possibilities are there in the bacterial rate of washing machines at home?





Suitable for all models

Roller/wax/old-fashioned/fully automatic/semi-automatic

Instructions for Use

Correct use to get twice the result with half the effort





The first step: the effervescent tablets put Add water into the drum washing machine Step 2: Run for 15 minutes Soak for about 15~30 minutes



The third step: according to the normal washing

Mode cleaning again, dirt can be repeated cleaning



Step 4: Use a towel to wipe

Wipe the inner cylinder of the washing machine. If there is dirt left in the inner cylinder, continue to wash it.

Q&A

Q: What is a washer drum cleaner?

A: A washer drum cleaner is a specialized cleaning product used to clean the interior of a washing machine's drum. It penetrates deep into the drum to remove accumulated dirt, bacteria, and odors, keeping the washing machine clean and hygienic.

Q: Why should I use a washer drum cleaner?

A: Over time, the drum of a washing machine can accumulate dirt, bacteria, and detergent residue. These impurities can not only affect the washing machine's performance but also cause secondary pollution to laundry, potentially affecting the health of family members. Using a washer drum cleaner can thoroughly clean the drum, remove these impurities and bacteria, and ensure the proper functioning and washing effectiveness of the washing machine.

Q: What are the main ingredients of a washer drum cleaner?

A: The main ingredients of a washer drum cleaner typically include acidic compounds (such as acetic acid, citric acid), surfactants, enzymes, peroxycarbonate/peroxyacetic acid, etc. These ingredients can break down dirt, remove odors, sanitize, and protect the cleanliness and hygiene of the washing machine drum.

Q: How do I use a washer drum cleaner?

A: Follow the instructions on the product label when using a washer drum cleaner. Generally, pour the cleaner into the washing machine drum, add water to the appropriate level, and select a suitable washing cycle for cleaning. After cleaning, rinse the drum thoroughly with clean water. Avoid getting the cleaner on your skin or in your eyes. If any discomfort occurs, rinse immediately with water and seek medical attention.

	RUOMI Tian Jin	Nuo Mi Life Supplies C	o.,Itd.
O	0086-19501920083	sales@nuomilife.com	podslaundry.com
R	loom A515, ZongBu DaGuan,L	iandong YouGu, Jinnan Area, T	ianjin City,China